## 2022 UNIT PLANNING GUIDE



Alexander Farrell NORTHERN STAR COUNCIL, BSA



## TABLE OF CONTENTS & MASTER CHECKLIST

INTRODUCTION	
Letter from the Camping Director	1
The purpose of this guide	
The Summer Camp Coordinator position description	3
OFFSEASON PREPARATIONS (OFFSEASON PREPARATIONS)	
Confirming your reservation	
□ Adding contacts & staying tuned and connected throughout the year	
Everything your unit must provide	
Share rules and policies	
Share health and safety information	
Share camp fees and payment schedule	
Share family camp opportunity with parents of Scouts	
Share your sub camp with your unit	
Solidify plans for <u>two summers</u> from now	13
OFFSEASON PREPARATIONS (COMMITMENTS AND REGISTRATION)	
How to excite older Scouts to return to Many Point	15
Tier 3 Older Scout programs registration	16
Youth deposits due	16
Merit badge opportunities	17
Custom camp t-shirts	
Share Many Point equipment option with your unit	
Determine arrival time to Many Point and organize carpool / drivers	
Determine swim qualification plans	
□ Share Living with Wildlife guidebook (ticks, bears, mosquitos, bats)	
Advertise the work party opportunity to your unit	23
OFFSEASON PREPARATIONS (THREE WEEKS PRIOR TO DEPARTURE)	
Share with parents how to contact Many Point	25
Share packing list with participants	26
Request attendees' dietary restrictions	26
Contact local OA Chapter for call out names	26
Review Scouting Event information & ensure accuracy	27
OFFSEASON PREPARATIONS (TWO WEEKS PRIOR TO DEPARTURE)	
Collect PWC release statements	
Collect ATV release statements	
Collect blank check from Treasurer	29
Collect Shooting Sports Permission forms	29
Non-Northern Star Council units: locate copy of unit's Insurance Certificate	29
Complete Meal Count Sheet	

DEPARTING FOR CAMP

Share travel plans to Many Point with parents	32
Documents to have ready upon arrival	
What to expect on Sunday	
Have leaders join at-camp SMS service	
What to expect for the rest of the week	

## HEADING HOME FROM CAMP

Campsite check out	36
Check out at Administration	
Promote winter camping	37
Site-swapping interest & feature programs	
Many Point patch recognition system	
How to contact MPSC in the offseason (billing, lost and found, blue cards, etc.)	



Dear Unit Leaders,

Thank you for choosing Many Point to be your unit's summer destination. We hope you're ready for what Many Point strives to be: the highlight of your unit's Scouting year.

Many Point is led by our six Guiding Principles: Safety, Mission, Guest Service, Excellence, Ownership, and Integrity.

Our first Guiding Principle is **Safety** because it is most important. If Scouts don't feel safe, they won't be impacted by the benefits of our program. To ensure safety, we not only earn the BSA Accreditation, we continue to seek and earn accreditation from the American Camping Association, an award only 5% of Scouts BSA camps earn nationwide. What this means for you is the assurance of a safe facility and highly trained staff.

Our **Mission** at Many Point is to facilitate fun experiences that develop character, leadership, citizenship, fitness, and family. Many Point Scout Camp is designed to function as a tool that will help your unit carry out the mission of Scouting through the outdoor program, as well as help retain older Scouts in your unit. Our programs are designed to enable the mission for individual Scouts as well.

Our dedication to our next guiding principle, **Guest Service**, stems from us knowing we need to wow your unit at every opportunity. We hold our staff to a high level of service expectations, and they are excited to help you have a great week. We're here for you as you prepare for camp, when you arrive, and any follow-up after your great week at camp.

**Excellence**, **Ownership**, and **Integrity** are our next three guiding principles. These, along with the first three, are the foundation of the Many Point culture. We train our staff on their first day at camp on how to exemplify these three, and during your camp week you'll see these principles throughout your experience.

Innovation is a form of excellence and has a long history at Many Point. When Many Point was opened in 1946, it was the first summer camp built and designed for Troop camping. This new idea was developed under the concept of teaching Scouts the mechanics of citizenship through the community life of a Scout Troop, in a camp setting. This was faithful to the originally stated, ultimate purpose of Scouting, "...to produce individuals of character trained for citizenship." We continue this tradition each year with new programs; this year is no different.

I hope you're as excited as I am about the great experience ahead. This Unit Planning Guide is provided to give you the information you will need to get your unit ready for your exciting Many Point experience.

See you at camp!

alox Jeelle

Alex Farrell Many Point Camping Director

## THE PURPOSE OF THIS GUIDE

This guide is meant to assist your unit, especially the Summer Camp Coordinator, to prepare for Many Point Scout Camp. This guide is organized in a chronological order of preparation, to help you know you're on track.

If you start on page one and follow the steps listed on each page, your unit is guaranteed to be ready for Many Point. The "Table of Contents" is designed to also function as a master checklist to ensure you're prepared.

This guide reflects the Many Point website (<u>www.ManyPoint.org</u>) and supplements specific details and information. The goal of incorporating the Many Point website in this guide is to assist the unit leader to easily share the relevant content of this guide with all stakeholders (Scouts, Adult Leaders, Parents of Scouts) in your unit.

The guide is NOT intended to circumvent or replace any longstanding traditions or processes that currently exist in your unit. It is simply a guide. If you have a preferred method, please share with Many Point to help us improve this guide.

Do you have feedback or suggestions regarding this guide? Please contact us:

- 1. Contact Camping Director Alex Farrell (<u>afarrell@northernstar.org</u> or (612) 261-2466)
- 2. Contact Camping Assistant Liam Pretzel (<u>lpretzel@northernstar.org</u> or (612) 261-2460)

#### WHAT IS LOONOLOGY?

Loonology is advice, thoughts, ideas, or quips from those that have been in your position before, passed on through this guide. Feel free to utilize the ideas as you see fit and share yours with us!

"THANK YOU FOR YOUR WILLINGNESS TO BE A LEADER AT MANY POINT SCOUT CAMP. SCOUTS MIGHT NOT THINK TO SAY THANK YOU, BUT THE PERSONAL GROWTH THEY WILL EXPERIENCE AT MANY POINT IS PRICELESS!"



## SUMMER CAMP COORDINATOR POSITION DESCRIPTION

#### INTENT OF THIS DESCRIPTION

Sometimes the Scoutmaster is the unit contact that receives this packet. The description below is intended to assist the Scoutmaster in identifying and explaining the role of a Summer Camp Coordinator to themselves or a volunteer taking on this important role.

#### QUALIFICATIONS

□ Volunteer with Scouting Unit attending Many Point Scout Camp

#### POSITION DESCRIPTION

- □ Serve as primary coordinator for preparations for units Many Point experience
- Utilizing resources outlined in this guide, inspire Scouts to attend Many Point Scout Camp
- □ Recruit adult leaders and parents to serve in support roles such as "merit badge coordinator, older Scout coordinator, carpool coordinator, etc...
- □ Serve as the voice of information from Many Point to your entire unit
- Ensure unit has safe travel plans to and from Many Point, and entire unit is aware of schedule
- □ Collect necessary documents from Scouts, leaders, and parents.
- □ Submit necessary information into your reservation
- □ Coordinate with unit treasurer to ensure payments are submitted on time to Many Point
- □ Coordinate collection and distribution of merit badges and awards earned at Camp
- □ Review emails from Many Point and share relevant information

#### Competencies

- □ Excellent communication, organizational, and leadership skills
- □ Problem solving and troubleshooting
- □ Ability to recruit fellow adult leaders for support
- □ Responsible and mature
- □ Strong time management and flexibility

#### TIME COMMITMENT

□ On average, Summer Camp Coordinators are spending one hour a week on preparations

## **CHAPTER ONE: OFFSEASON PREPARATIONS**

The following steps are crucial to confirming your reservation and beginning your journey in preparation for Many Point.

Most units complete these task either before March 15, or as soon as making a reservation.



CHAPTER ONE: OFFSEASON PREPARATIONS

## MANAGING UNIT RESERVATION

TO MANAGE YOUR UNIT'S REGISTRATION, PLEASE VISIT MANYPOINT.ORG/RESERVATIONS.

Is this your first time, or do you need help figuring out the registration process? That is okay! Just scan the QR code below. With this code, you will have access to a wide variety of "how to" videos that will help you through the registration process.



## STAY CONNECTED THROUGHOUT THE YEAR

A great deal of information is shared throughout the year, including program highlights, meeting announcements, and contests on social media.

Have Scouts, Leaders, and Parents text "Loon" to 22828 to join our email list.

Additionally, encourage your unit to connect with us on:

- □ <u>www.ManyPoint.org</u>
- □ <u>www.facebook.com/manypoint</u>
- □ <u>www.youtube.com/manypointcamp</u>
- □ <u>www.twitter.com/manypointcamp</u>



## **EVERYTHING YOUR UNIT MUST PROVIDE**

You will want to double check that your unit has these items lined up. If you're having trouble finding adult leadership, connect with Many Point and we will help troubleshoot. Many times, we're able to pair your Scouts with another unit.

ADULT SUPERVISION

- Two registered adult leaders 21 years of age or over are required at all Scouting activities, including meetings. There must be a registered female adult leader 21 years of age of over in every unit serving females. A registered female adult leader 21 years of age or over must be present for any activity involving female youth.
- □ All adults accompanying a Scout who are present at the activity for 72 total hours or more must be registered as leaders. The 72 hours need not be consecutive.
- All adults must have completed Youth Protection training

INSURANCE

- □ Units not from Northern Star Scouting must provide proof of medical and accident insurance. This insurance is secondary to individual family insurances. Proof must include:
  - Policy Number / Certificate number / ID insurance
  - Address
  - First notice of claim form

HEALTH FORMS

All participants must have an annual physical. We understand this can create a hardship for some families. Every Spring, Many Point's lead doctors put on a Free Physical Day at a metro location. Check the Many Point website for more information.



CHAPTER ONE: OFFSEASON PREPARATIONS



## SHARE RULES AND POLICIES

The information below contains important information you will want your unit to know.

RULES & POLICIES

- □ Scouts are not allowed to leave camp with someone other than their legal parent or guardian without the expressed approval of the Unit leader. Leaders are trained to not allow Scouts to leave camp unless they have received prior approval from the legal parent or guardian.
- Our program is designed for registered Scouts BSA and Venturing Scouts. Families or guests may visit the Troop campsite with the approval of the unit leadership but will not be allowed to participate in camp program.
- Always wear a seatbelt.
- □ All persons are to ride in vehicles only where they have a dedicated seatbelt.
- □ Observe camp speed limits of 15 mph and 5 mph.
- □ When not in use, all fuels must be kept in locked storage.
- □ The State of MN requires parent or guardian permission to use a firearm. It is the Unit leadership's responsibility to ensure youth without permission do not use a firearm at camp.
- □ Scouts are expected to be in their campsite when evening program ends.
- □ Leaders should only smoke in designated areas.
- □ The following items are prohibited:
  - a. Fireworks of any kind
  - b. Pets
  - c. Alcohol / Illegal drugs
  - d. Personal firearms
  - e. Sheath Knives
- □ Scouts must use the buddy system at all times
- Hiking is the preferred method of transportation at Many Point. Units who bring bikes must participate in bike orientation upon arrival to camp. Only "big tire" bikes can handle our camp roads. Helmets must be worn. Please remind Scouts to be respectful of hikers and give notification when "passing on the left or right."

#### STATEMENT OF NONDISCRIMINATION

These camping opportunities are made available through Northern Star Scouting, Boy Scouts of America. They meet the standards of the National Council, BSA, and the American Camping Association, and are inspected to assure a high quality, successful camping experience. Many Point is committed to a policy that all persons shall have equal access to its facilities, employment, and USDA Child Nutrition Problems without regard to race, creed, color, sex, national origin, age, or handicap.

## HEALTH AND MEDICAL

Please share this information with stakeholders.

## HEALTH FORMS

All youth and adults must have completed a long-term health and medical form to turn in upon arrival. Health forms are available on <u>www.ManyPoint.org</u>. At Camp, our Health Lodge director will collect, review, and store in our health lodge until we return them at the end of the week.

#### **MEDICATIONS**

The Many Point Health Lodge is available for consulting and supporting adult leaders with Scouts medications. Any medications taken at camp must be on the participants Health Form. Urge Scouts to always keep rescue medications on their person. All medications must be kept in a locked container, Many Point has lock boxes available to borrow if your unit does not have one. Parents should discuss any medication concerns with attending adult leaders.

#### SICK CALL

Many Point provides sick call from 8:30am to 9:30am and 6:30pm to 7:30pm, Sunday night through Friday night. We ask that units utilize these hours for non-emergency medical services. In the event of an emergency, find a Camp Staff member and they'll assist you in getting in touch with our Camp Doctor and EMT.

#### DEER TICKS

Concerns and health problems as associated with various ticks have been widely reported throughout much of America, including the areas surrounding camps in Northern Star Council. Please visit <u>www.manypoint.org/resources</u> to view our advisory.

#### SEVERE WEATHER

Concrete shelters for severe weather are located throughout Many Point. Emergency procedures and directions are posted in your campsite. Camp administration monitors weather conditions using information from the National Weather Service. In the event of an emergency, Many Point staff will notify your unit when it's time to head to appropriate locations. Generally, Many Point will begin heading to shelters 45 minutes prior to the storm arriving. We utilize an SMS app that will alert unit leaders as well.

CHAPTER ONE: OFFSEASON PREPARATIONS

## CAMP FEES AND PAYMENT SCHEDULE



### PARTICIPANT FEES

Camp fees are set by the Northern Star Scouting Camping Committee annually. Visit <u>www.manypoint.org/fees</u> for a complete list of current fees.

#### PAYMENT SCHEDULE

- □ A \$100 deposit is due upon reserving your campsite. This deposit will be credited towards your unit's overall fees.
- On April 1, program reservations open online.
- On April 15\*, \$50 per youth participant is due. No adult deposits are required.
  This deposit is non-refundable and non-transferable.
- □ On June 1\*, full payment is due for everyone attending.
  - In the event a guest is only staying for part of the week, the daily rate is 1/5 the fee.
  - If a participant brings their own food, their fee is reduced by \$45.

\*A \$10 late fee per youth will be applied for late payments. Many Point uses these head counts for bulk purchasing to help keep camp costs low. Adults will never be assessed a late fee.

#### OTHER CONSIDERATIONS

Some units will increase the cost beyond the fee from Many Point for things like eating on the road, gas compensation for drivers, and to supplement propane, etc. You should have a conversation as a unit to determine what these costs are and how they'll be covered.

"WE STOP IN WADENA OR PARK RAPIDS TO EAT. WE HAVE PARENTS PUT MONEY IN A SEPARATE ENVELOPE FROM TRADING POST MONEY AND HAVE AN ADULT LEADER HOLD ONTO IT TO MAKE SURE SCOUTS HAVE FOOD MONEY FOR THE TRIP BACK AND FORTH."

#### CAMPERSHIPS

Scholarships are available for Northern Star Council Scouts. Head to <u>camp.northernstar.org</u> and look for the "Financial Assistance" link in the "Quick Links" section. Financial support is limited, and is first come, first served.

#### FAMILY CAMP

A \$100 deposit is due upon making a cabin, tent, or RV site reservation. Fees can be found on <u>www.ManyPoint.org/fees</u>. Family Camp spots are reserved for an entire week at a time (no partial weeks). Additional night(s) can be requested with approval determined by Camping Director.

ADDITIONAL FEES

Program	Description	Charge	Notes
Greased			
Watermelon	Watermelon & Grease	\$15	1
Tie-Dye	Shirt & Dye	\$8	1
Rifle	Five .22 rounds	\$0.25	1, 2, 3
Shotgun	Three .20-gauge rounds, clays	\$1.25	1,3,4
What's Cooking	Meal kit	\$12	5
Merit Badge Supplies	Food for cooking, kits for leatherwork and basketry, archery, and wood carving	\$5.00 - \$30.00	6
Flintlock	No-Show fee	\$5	7
Older Scout Program	Off Site Treks, Five Stand	\$10-\$51	1,8

Notes:

- 1. Based on last summer, subject to change
- 2. First two rounds (10 shots) for unit shoot and all ammo for merit badge work is free
- 3. Ammunition tickets for additional shooting are be sold at the Trading Post
- 4. Merit Badge and unit shoot will be charged at check out
- 5. Food kit used for activity and billed to unit at check out
- 6. See Merit Badge Prerequisite Form for Merit Badge costs
- 7. Flintlock lottery programs are included in normal camp fee. However, due to limited space we have a no-show charge for youth not attending a confirmed program.
- 8. Fee to cover fuel expenses for out of camp trip

#### TRADING POST

Scouts will find handicraft items, camp souvenirs, supplies, and treats available at the Trading Post. As a guideline, on average a Scout spends \$60 per week. Our Trading Posts accept credit cards.

Units may wish to set up a charge account. Only adult leaders can authorize and make purchases through charge account. The final bill can be settled at end of week or added to the unit bill at check out.

CHAPTER ONE: OFFSEASON PREPARATIONS

## FAMILY CAMP

Share this opportunity with your families!

## PURPOSE OF FAMILY CAMP

Many Point operates a Family Camp with the vision of providing an opportunity for a Family to spend time together while having a Scouting experience, and to enhance the unit's experience on the "Scout side."

### WHAT IS FAMILY CAMP?

Family Camp has 20 six-person cabins, six RV sites, and three tent / trailer sites. We have 6 full time staff who work in Family Camp. They operate a lifeguarded beach and offer a full program of craft, physical, and educational activities. Family Camp also has a camp store with souvenirs and limited grocery items. Family Camp has a bath house with showers, flush toilets, washers, and dryers.

#### **OPPORTUNITIES**

There is something fun for all ages! From water aerobics to wilderness survival classes, or self-guided day trips to nearby Itasca State Park and Tamarac wildlife refuge, as well as a world-famous thunder burger from Ice Cracking resort, it's easy to fill your week with fantastic memories.

#### ALTERNATE ARRIVAL

If your unit is arriving on Saturday, you can request to stay in Family Camp cabins on Saturday night. Email us at <u>office@manypoint.org</u> make this request.

#### **REGISTRATION PROCESS**

Head to <u>www.ManyPoint.org/Family-Camp</u> for availability and registration procedures. Online you will also find a packing list, rules and policies, a map, a sample program schedule, pictures of cabins and campsites, and a whole lot more.

#### SAMPLE SCHEDULE

To see a sample of our wonderful schedule at Family Camp, head over to <a href="https://www.ManyPoint.org/Family-Camp/">www.ManyPoint.org/Family-Camp/</a>

"FAMILY CAMP TRULY IS THE BIGGEST REASON OUR UNIT COMES BACK TO MANY POINT YEAR AFTER YEAR. IT'S TRULY A HIDDEN GEM AT A VERY AFFORDABLE RATE. IF YOU HAVEN'T UTILIZED THIS PART OF MANY POINT, YOU'RE REALLY MISSING OUT. FIND TIME TO TAKE A TOUR, AT LEAST." – ADULT FEEDBACK FORM





## LEARN ABOUT YOUR SUB-CAMP

### WHAT'S A "SUB-CAMP?"

At Many Point, we operate five separate sub camps. <u>Buckskin</u>, <u>Ten Chiefs</u>, and <u>Voyageur</u> operate our base program, and have the same schedule and program options. <u>Flintlock</u> is our Older Scout Adventure Base, where all our Older Scout programs like Water Sports Outpost, Older Scout Adventure base, and programs like Tree House are based out of. There is also <u>Family Camp</u>, a "hidden gem" in Scouting for families of registered Scouts to stay at.

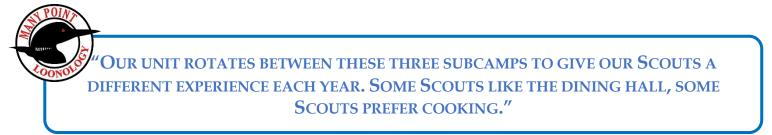
## "WE HAVE OUR SPL LOOK AT THE CAMPSITE MAP WITH THE PATROL LEADERS COUNCIL AND PLAN WHERE SCOUTS AND ADULTS ARE CAMPING BEFORE WE GET TO CAMP

Visit <u>www.ManyPoint.org/reservationsfees</u> to see an overall map, program schedule, menu, campsite maps, and more.

FOOD SERVICE

<u>Buckskin</u> operates a Dining Hall; all three meals are cooked by our kitchen staff. Scouts utilize the patrol method by taking on roles like "server" and "after meal clean up."

<u>Ten Chiefs & Voyageur</u> has all three meals delivered in pre-portioned crates for your Scouts to cook. Since these Scouts are cooking all three meals in campsite, our food team sweetens the menu with dinner meals like steak and pork chops during the week.



CHAPTER ONE: OFFSEASON PREPARATIONS



## SOLIDIFY PLANS FOR TWO SUMMERS FROM NOW

Units can have their same campsite for the same week as 2022 for 2023 if booked before May 1, 2022. For example, a unit reserving Boone campsite Week 1 in 2022 will be able to reserve Week 1 Boone for 2023. Upon May 1<sup>st</sup> of 2022, anyone can book any open site for 2023. Reservations can be made as early as January 1<sup>st</sup>, 2022 for the May 1 deadline.

Units not attending Many Point in 2022 and those wishing to change sites can book any open site when general registration opens on May 1<sup>st</sup> of 2022.

Units occupying less than 50% of the listed campsite capacity may be required to share their campsite.

Note: Campsite capacities are noted on the Many Point campsite availability chart. **A \$100 deposit is due upon registration to secure your campsite.** 

You may view available campsites on <u>www.ManyPoint.org/reservations</u>.


"HAVING YOUR UNIT STAY IN THE SAME CAMPSITE EACH YEAR REALLY HELPS A SCOUT CREATE MEANINGFUL MEMORIES. THEY LEARN THE LAY OF THE LAND AND WE CREATE TRADITIONS WE REPEAT YEAR AFTER YEAR."



## CHAPTER TWO: COMMITMENTS AND REGISTRATION

The following steps are related to engaging Scouts with the Many Point website, getting program requests from them, and registering them online.

MOST UNITS BEGIN THIS PROCESS RIGHT AFTER THE LEADER'S ORIENTATION MEETING IN FEBRUARY.



COMMITMENTS AND REGISTRATION



## EXCITE YOUR OLDER SCOUTS TO HEAD TO CAMP

USE OUR WEB PRESENCE

Many Point has created older Scout program videos on <u>www.YouTube.com/manypointcamp</u> and also embedded them <u>www.ManyPoint.org/older-scouts/</u>.

Facebook and Twitter have constant reminders and advertisements for Scouts – check us out on social media as well!

#### WORD OF MOUTH

Some units will have older Scouts share stories during the unit meeting of their older Scout adventures from last summer.

Tier 2 adventures have extra charges specific to each activity.



WATER SPORTS OUTPOST Week, 8:30am - 11:30am



OLDER SCOUT ADVENTURE BLAST Week, 8:30am - 11:30am



ALL THINGS SCUBA Week, Exclusive from Troop

"WE HAVE A WHOLE UNIT MEETING DEDICATED TO EXPLORING THE MANY POINT WEBSITE. WE CONTACTED THE CAMPING DIRECTOR AND HE FOUND US A CAMP STAFFER TO GIVE A PRESENTATION AT OUR UNIT MEETING AS WELL."

## **REGISTER SCOUTS FOR PROGRAMS**

## APRIL 1 – APRIL 14

Log into your reservation to request programs. Merit badges will be first-come, first-served.

Requests for Tier 2 Older Scout programs also open on April 1. On April 14 at noon, Scouts will be placed into programs by age then rank. After April 15, all open spots become first come, first served and reviewed on a weekly basis.

Requests for Tier 1 programs open at this time as well, however, spots aren't allocated until your unit's arrival. You can edit these requests until noon on Friday before your unit's arrival. Scouts in this lottery system will be placed based on preference, and then age then rank. Units that don't request Tier 1 & Tier 2 through your registration before arrival put their Scouts at risk of not receiving spots.

## YOUTH DEPOSITS DUE APRIL 15

### WHY DO WE PAY YOUTH DEPOSITS?

Many Point needs a count of total youth attending from your unit. Please keep us updated as Scouts add or subtract from your anticipated number. Many Point utilizes these numbers with vendors for bulk purchasing. Because of this, the \$50 deposit is non-refundable and non-transferable.

## WHAT'S THE BEST PROCESS?

Summer Camp Coordinators collect this information in many different ways. Troop meetings, via email, via Google Forms, and some over a phone call. Some units will utilize Scout accounts, while others will have scouts submit payment at a meeting.

## WHAT IF A SCOUT CAN'T ATTEND WITH THE UNIT?

Many Point operates an "All-Star" program for Scouts that can't attend with their unit or would like to go an additional week. Many Point provides the adult leadership, and the conglomerate of individual Scouts form a unit for the week. Learn more at <u>www.ManyPoint.org/All-Star</u>.

## HOW SCOUTS BECOME CAMP STAFF

Many Point offers a Counselor in Training (CIT) program that runs for five weeks. We're very proud of our average staff retention of 5 years (top in the industry) and it all begins with our CIT program. Scouts spend five weeks living and working among our staff, which gives them the chance to learn necessary life skills, get supervised practice, and have a lot of fun. The first week is a training week where CITs learn how to teach a merit badge, run unit program, lead songs, learn about DELTA, and learn the Many Point traditions.

COMMITMENTS AND REGISTRATION

## SHARE MERIT BADGE OPPORTUNITIES

#### WHAT'S AVAILABLE?

Many of our merit badges are designed to be offered in Buckskin, Ten Chiefs, and Voyageur. However, some of Many Point's merit badges are offered only through Older Scout programs or independent studies.

Please head to <u>www.ManyPoint.org/meritbadges/</u> to see a complete list.

#### PASS / PARTIAL / PRE-WORK

Many Point provides a list of our merit badges, and perceived difficulty, which requirements will take additional time while at camp (outside the scheduled time) and which ones have requirements that need to be done ahead of time. Make sure Scouts review this list. Most unit leaders email the link above and encourage Scouts to review the pre-requisites form.

WHAT IF A FLINTLOCK OLDER SCOUT ADVENTURE BASE PROGRAM CONFLICTS WITH A MERIT BADGE? Priority is up to your Scouts attend Flintlock activities. Every evening from 7pm-9pm Staff are available during free time to help Scouts make up missed classes.

HOW DO SCOUTS SIGN UP?

The unit coordinator will enter merit badge choices for Scouts through Scouting Events.

#### WHAT IF THEY CHANGE THEIR MIND?

Many Point doesn't have capacities on merit badge sizes, however we do have recommended ages. These age guidelines help us manage class sizes, and while we won't "ID" a Scout, we ask that your unit abide by the age recommendations.

## "WE SEND ALL OUR FIRST YEAR SCOUTS TO LEATHERWORK AND BASKETRY BEFORE FIRST CLASS ADVENTURE. THEY GET TO EARN TWO MERIT BADGES AND GET A LEG UP IN RANK ADVANCEMENT."



## PRE-ORDER CUSTOM UNIT T-SHIRTS

#### MANY POINT T-SHIRT

Each year Many Point partners with a vendor to provide a camp T-shirt with your unit number and the year you're attending Many Point.

Head to <u>design.hedusa.com/manypoint</u> for the design and online order form.

Ordering deadlines: Round 1: Close date 5/15, delivery by 6/15 Round 2: Close date 6/12, delivery by 7/14



COMMITMENTS AND REGISTRATION



## DETERMINE WHICH EQUIPMENT YOU'D LIKE TO USE.

#### MANY POINT CAMPSITE EQUIPMENT

In your campsite there is a Scout axe, bow saw, and reflector. By request, you can borrow dutch ovens, pie irons, and campsite games like bean bag toss or ladder ball.

#### THE MANY POINT PATROL BOX INCLUDES:

Legs, Bolts, Washers, Nuts	9" Fry Pan	□ 6" Pot	Pliers
Chef's Trail Kit	□ 2 Handles	□ 6" Lid	Aluminum Griddle
Plastic Pitcher	Coffee Pot	□ 8″ Pot	3x 12qt dish tubs
10.5" Fry Pan	Coffee Lid	□ 8″ Lid	-

Participants staying in Buckskin will use dining hall utensils. Everyone else should bring their own mess kits. Many Point has a small supply for emergency use.

EQUIPMENT FOR RENT

If you need equipment, you ma	y rent additional equipment	
□ Tarp - \$4	Patrol Box - \$10	Tent - \$8
□ Ice Chest - \$5	<b>Cot - \$</b> 3	Sheepherder Stove - \$0
□ LP Stove - \$20	Propane - \$16	_

TRADING POST UNIT CHARGING

You can set up unit charging at our Trading Posts whenever you like. Once completed, any items you put on that charge list will not be paid for at the Trading Post, but at Administration with your check-out process. Remember, during the check-out process we only accept cash or check to keep our camping rate as low as possible.

## **BRINGING YOUR OWN EQUIPMENT**

## **CAMP STANDARDS**

If you're using your own cots and tents, the National Council of the BSA has determined that units must provide people with at least 30 square feet of ground space per person in a tent. Tents must be clearly labeled with "No Flame in Tent" somewhere on the outside of the tent.

#### **RECOMMENDED TROOP EQUIPMENT**

Bring these items for a fun week at Many Point!

- □ Twine and Rope
- Patrol Flags
- □ American Flag
- □ File for Axe
- **D** Pens and Pencils
- □ Stationary for Scouts
- □ Camp Chairs
- Medicine lock box

- **D** Extra Matches
- **□** Tent Stakes
- □ Lanterns w/ Mantels
- □ Song Books
- □ Mosquito Netting
- □ Extra Paper Towels
- □ Merit Badge Library
- □ Ice Chest

#### □ First Aid Kit

- Troop Identification Sign
- Sharpening StoneBattery Operated Clock
- □ Thumb Tacks
- Plastic Bags
- □ Padlock for Food Storage
- **Given Spare water bottles**

Bolded items are highly recommended by camp staff as a necessity for a great week.



"Our Troop likes to use Many Point's tents and cots because our unit tents HAVE ZIPPERS, AND SCOUTS ARE HARD ON ZIPPERS DURING A BUSY WEEK

COMMITMENTS AND REGISTRATION

## **DETERMINE UNIT ARRIVAL TIME**

# SCOUT & CU

## The address for Many Point is: **41408 Many Point Scout Camp Road, Ponsford, MN 56575.**

We are roughly 230 miles from Base Camp (southern Twin Cities.)

#### TRAVEL UPDATES

On <u>www.ManyPoint.org/news</u>, we share construction and travel updates to help avoid detours.

#### Food

You will want to arrive to Many Point between 1pm and 2pm on Sunday. Most units average three stops along the way, two 10-minute restroom breaks and a 30-minute lunch break. The best places to stop for lunch is Wadena or Park Rapids. Both have multiple dining options within walking distance of each other.

#### CAN'T ARRIVE ON SUNDAY?

If you're traveling over 300 miles, and would like to request early arrival, or have other restrictions and you can't arrive until Monday, you can request a different arrival day, through <u>www.ManyPoint.org/alternatearrival</u>.

In requesting an alternate arrival, my unit understands that for:

#### Saturday Arrivals

- □ My unit will report to Camp Administration building upon arrival.
- No Food Service is provided until Sunday evening
- No Staff or program is available until Sunday at 1pm.
- □ Camp Facilities (beach, climbing) are not available
- □ Scouts must remain in campsite unless accompanied by an Adult.
- □ We will submit equipment requests prior to arrival.

#### **Monday Arrivals**

- □ My unit will submit merit badges prior to arrival.
- □ My unit will submit unit program planning sheet prior to arrival.
- □ My unit will submit older Scout program requests prior to arrival.
- My unit will submit meal count sheet prior to arrival.
- My unit will submit equipment requests prior to arrival.

"Our unit always drives up on Saturday and spends Sunday morning at Itasca State Park. Seeing the headwaters of the Mississippi is really something and enhances our Trip to Many Point."

## DETERMINE UNIT SWIM QUALIFICATION PLANS

## DOING SWIM TEST AT MANY POINT

75% of units do their swim qualifications upon arrival to Many Point. This works great. Here are a few tips that will help your arrival day go smoothly:

- 1. Have your Scouts intentionally pack swimsuit and towel in an easily accessible location.
- 2. Head down to the beach right after parking in your campsite and beat the rush. The busy times at swim qualifications are from 3pm 5pm.
  - a. Many Point has changing rooms at the beach, which makes changing a breeze!

#### DOING SWIM TEST AHEAD OF TIME

This test can be done at the unit level. The form can be found online at

<u>www.ManyPoint.org/resources</u>. It needs to be conducted by one of the following approved people: 1. Aquatics Instructor

- 2. BSA Aquatics Supervisor
- 3. BSA Lifeguard
- 4. Certified Lifeguard
- 5. Swimming instructor
- 6. Swim Coach.

All persons participating in BSA Aquatics are classified according to swimming ability. The classification tests and procedures have been developed and structured to demonstrate a skill level consistent with the circumstances in which the individual will be in the water. All participants must re-test annually. The Swimmer's test demonstrates the minimum level of swimming activity for recreational and instructional activity in a confined body of water with a maximum of 12-foot depth and with shallow water footing or a pool or pier edge always within 25 feet of the swimmer.

#### SWIMMERS TEST

Jump feet first into the water over a head in depth, level off, and begin swimming. Swim 75 yards in a strong manner using one or more of the following strokes: Side stroke, breaststroke, trudgen, or crawl; then swim 25 yards using an easy resting back stroke. The 100 yards must be swam continuously and include at least one sharp turn. After completing the swim, rest by floating.

#### **BEGINNERS TEST**

Jump feet first into water over a head in depth, level off, swim 25 feet on the surface, stop, turn sharply, resume swimming as before and return to the starting place.

#### SPECIAL NOTE

Many Point Aquatics staff are empowered to ask any participant to re-test at any point in time. Our aquatics staff may do so for reasons like – "strong winds and current, wanted to make sure young Scout could handle okay."

COMMITMENTS AND REGISTRATION

## SHARE LIVING WITH WILDLIFE GUIDE

# SCOUT + CT

#### A SAFE EXPERIENCE IN THE WOODS

Many Point owns 13 miles of shoreline around a lake that has just a handful of neighbors. The benefit to this is that our wilderness remains very natural.

The Scouts BSA have become experts on sharing the woods with raccoons, gophers, squirrels, ticks, bats, bears, coyotes, and a whole lot more. All of these animals and more have been spotted around Many Point.

To ensure all participants remain safe, do not leave easy access to food and other smell-able's. This will prevent almost all issues. Being vigilant about teaching your Scouts, particularly the younger youth, in how to properly store food and items with a scent such as deodorant, toothpaste, etc. can deter most problems that can occur with wildlife.

Many Point recommends sharing the "Camping with Wildlife" page with all participants prior to heading to camp. It is available at <u>www.camp.northernstar.org</u> under the "forms" page.

## SHARE WORK PARTY OPPORTUNITY

ALL SKILL LEVELS NEEDED

The annual Many Point work party is always the weekend after Memorial Day. Many Point is very blessed to have a volunteer base of over 100 people attend each year. We invite adults, families, and units to join us.

Project types include brush clearing, painting, carpentry, plumbing, electrical, hauling, cleaning, and more.

Food and lodging are provided.

For a specific project list or to register, head to <u>www.ManyPoint.org/work-party</u>.

"Our Troop utilizes the Many Point Work Party as a get-away for just our Adults, and some of our Older Scouts. We work during the day, and have a campfire at night." -Sue Stone, T3270



## **CHAPTER THREE: THREE WEEKS BEFORE CAMP**

THE FOLLOWING STEPS ARE BEST DONE THREE WEEKS BEFORE HEADING TO CAMP.

Some units will do the following steps early. Feel free to work ahead!



THREE WEEKS PRIOR



## SHARE WITH PARENTS HOW TO CONTACT MANY POINT

By MAIL: Mail should be addressed as follows: Name Site Name & Troop Number Camp Name 41408 Many Point Scout Camp Rd Ponsford, MN 56575

EXAMPLE: Johnny Scout Fitzpatrick Troop 3141 Many Point Scout Camp 41408 Many Point Scout Camp Rd Ponsford, MN 56575

\*From the Twin Cities, mail takes on average three days to arrive to Many Point. Mail early!

BY PHONE: 218-573-3257

Emergency phone messages can be received at the number above. Calls should be prepared to leave details such as Scout's name, unit number, and campsite. Due to camp size, it may take up to several hours for a message to reach the recipient.

Mobile coverages vary by carrier, but in general it is available. We strive for a wilderness atmosphere at camp, and encourage limited usage by leaders, and strongly discourage any use by Scouts.

Mobile charging devices are for sale in the Trading Post and dedicated outlets are available in your sub-camp lodge. While a Scout is trustworthy, usage is at your own risk.

#### By INTERNET

Many Point's summer email address is <u>office@manypoint.org</u>. It is monitored throughout the business day, and messages can be communicated to your unit or Scouts through this email. Due to camp size, it make take up to several hours for a message to reach the recipient.

A complimentary Wi-Fi service is available in the basement of the Administration Building, known as the Loon Café. The administration building is open from 8am – 9pm. Accommodations can be made for adult leaders that need after hour access.



"OUR UNIT HAS PARENTS MAIL OUR YOUNGER SCOUTS A PACKAGE TWO DAYS BEFORE WE LEAVE FOR MANY POINT TO HELP AVOID HOMESICKNESS."

## SHARE PACKING LIST WITH PARTICIPANTS

WHAT SHOULD SCOUTS PACK

A fully comprehensive packing list is available on <u>www.ManyPoint.org/resources</u>.

#### SHARE YOUR BEST PRACTICES

We are aware many units have created their own packing lists based on decades of experience. Please share with us so we can continue to spread the knowledge and help other units prepare!

## **GATHER DIETARY RESTRICTIONS**

### WHAT MANY POINT CAN DO

We can provide substitutes or alternative menus for participants with one of the following dietary restrictions.

- Peanuts or nut allergies
- o Gluten Allergies
- o Lactose intolerance
- Pork restrictions
- Vegetarian Preference

#### NOTIFICATION

In order to help keep camp costs low, you must communicate with camp at least two weeks ahead of your camp week. Participants that arrive to camp and notify food service at that time create an expensive situation that hurts our operation. Due to this factor, a late notification fee may be applied to your unit of \$10 per person.

Parents or unit leaders can notify camp via email or phone, office@manypoint.org or 218-573-3257.

#### WHAT IF MY DIETARY RESTRICTIONS ARE MORE COMPLICATED?

We are currently not able to provide alternative food for other or multiple restrictions. However, we will store and serve all food that is brought for participants who have additional dietary restrictions. Your fee will be discounted to compensate for providing your own food.

## **CONTACT LOCAL OA CHAPTER**

NORTHERN STAR COUNCIL UNITS

Many Point works directly with the OA, and has your unit's names. We will confirm the names with you at camp.

NON-NORTHERN STAR COUNCIL

Please contact your local OA Chapter and bring the names you'd like called out to camp.

Our OA call out ceremony is during closing campfire on Friday night.

THREE WEEKS PRIOR



## FINALIZE SCOUTING EVENT INFORMATION

MANY POINT CLOSES ONLINE ADJUSTMENTS ON THE FRIDAY AT NOON BEFORE YOUR WEEK AT CAMP. TO MAKE CHANGES AFTER THIS TIME, PLEASE CALL CAMP AT 218-573-3257 OR EMAIL US AT <u>OFFICE@MANYPOINT.ORG</u>.

#### CAMP ROSTER

Please take time to review information in your online unit roster and make sure it is accurate. Camp is continuously checking numbers as we're preparing for your arrival.

\*There is always room for more Scouts. Please do not turn any Scout away from camp, no matter how late the registration.

MERIT BADGE PLANS

Please take time to review merit badge information and make sure it is accurate.

\*Scouts can always change badges, even once they arrive to camp. However, the more accurate the information, the better Many Point can serve your Scouts.

#### OLDER SCOUT PROGRAMS

Please take time to review submissions for older Scout programs. For Tier 1, Scouts will find out which programs they got into upon arriving to camp. For Tier 2, Scouts who requested these programs between program registration open on April 1<sup>st</sup> and April 14<sup>th</sup> will find out which programs they got into on April 15<sup>th</sup>. All other Tier 2 requests will be first-come, first-served, meaning they will find out if they got into the program immediately upon registration for it.

Any Tier 1 & 2 requests received upon your arrival to Many Point will be placed after the online submissions are placed.

## **CHAPTER FOUR: TWO WEEKS PRIOR**

The following steps are best done two weeks before heading to camp.

Some units will do the following steps early. Feel free to work ahead!

Congratulations - you're two weeks away from an amazing week at Many Point!



DO THIS TWO WEEKS PRIOR



## COLLECT PWC & ATV RELEASE STATEMENTS

#### WHO NEEDS THESE FORMS?

Scouts participating in Water Sports Outpost need to have a signed Personal Water Craft (PWC) agreement before a Scout will be allowed to drive a Jet Ski. Scouts that don't have this form can still participate in the program, they just won't be able to drive or ride a Jet Ski.

Scouts participating in Older Scout Adventure Blast or ATV Day Ride need to have a signed All Terrain Vehicle (ATV) release statement. Scouts can participate in Older Scout Adventure Blast without the slip, they just won't be able to participate in the ATV training course. Scouts also need to complete the American Safety Institute E-course before coming to camp.

You can access the E-course at the following link: <u>https://cbt.svia.org/login/index.php</u>

WHERE CAN I FIND THESE FORMS? www.ManyPoint.org/resources

WHAT DO I DO WITH THESE FORMS?

Once you arrive at camp, your camp Commissioner will collect all necessary forms. The forms will then be brought to Flintlock High Adventure Base and be given to the ATV Director.

## COLLECT BLANK CHECK FROM TREASURER

#### WHAT IS THIS FOR?

Typically, incidental charges will occur throughout your camp week. These charges may accrue from program kits, trading post tabs, unit shotgun programs, etc. Collecting a unit check ahead of time saves your unit time in reimbursing an Adult Leader after your camp week.

## **COLLECT SHOOTING SPORTS PERMISSION FORMS**

#### WHO NEEDS THIS?

The state of MN requires all youth under age 18 have signed permission to use a firearm. It is the unit's responsibility to ensure youth that do not have a signed permission form don't participate in shotgun and rifle programs. This form can be found on the Many Point website.

## LOCATE COPY OF UNITS INSURANCE CERTIFICATE

#### WHO NEEDS THIS?

Any unit that is not from Northern Star Council needs to bring a copy of your council's certificate of insurance. For assistance, contact your local council.

## **COMPLETE MEAL COUNT SHEET**

#### WHAT IS THE MEAL COUNT SHEET?

The form, available in this packet and on <u>www.ManyPoint.org/resources</u>, is the unit's way of communicating food quantities and how you would like the food divided amongst the patrols.

#### WHAT IF SOMETHING CHANGES?

That's okay! Your Commissioner will be checking in with you each day to make sure you're getting enough and/or not too much food. You can communicate your food number changes through your camp Commissioner during their morning visit with your unit.

#### HOW DOES IT WORK?

Many Point is a well-oiled machine when it comes to our food service and providing appropriate quantities of food. It all starts with our system of organizing food packs in groups of 6, 8, and 10.

We order products in packages that have appropriate serving sizes for this size group. For example, a patrol of 6 will get a 12 pack of eggs. A patrol of 10 will get an 18 pack of eggs for scrambled eggs. This minimizes food handling and ensures safe, plentiful, and tasty food all week.

What if I have a patrol of 14? That's great – request an 8 and a 6. What about a Patrol of 9? That works too – we'll send food for 10.

Utilizing the example on the website, please complete a meal count sheet communicating how much food to send for each meal, by Patrol. We will use this number, and any number you communicate to us during your daily commissioner visit to determine final population counts for your unit's bill. Accuracy on this form is very important!

#### WHAT DO I DO WITH THIS FORM?

Your Commissioner will be collecting this upon your check in to camp.

DEPARTING FOR CAMP



THE FOLLOWING STEPS ARE BEST DONE WHEN DEPARTING TO CAMP.

Some units will do the following steps early. Feel free to work ahead!

#### Drive safe!





## SHARE WITH PARENTS TRAVEL PLANS

#### ITINERARY

Some Summer Camp Coordinators have communicated their safe arrival with parents via social media or unit websites. This greatly helps parents who are "child-sick" from worrying about their child. The same can also be communicated when they are departing camp.

#### DIETARY CONFIRMATION

Re-confirm that participants do not need any special dietary requests, as it's easiest for your unit to learn about this when the parent is still easy to contact.

#### HOW TO GET TO CAMP

There are two maps available that are very helpful for navigation. There are two entrances to Many Point, the south entrance and the north entrance. They are available on <a href="https://www.ManyPoint.org/resources">www.ManyPoint.org/resources</a>.

Your check-in experience will go much smoother if you enter through the north entrance. Utilize the "Map to Many Point" that shows the region and directions on how to enter from the north entrance. Additionally, there will be Many Point Loon signs giving directions to the north entrance of camp.

Once on Many Point property, you will be greeted by staff along the road. They will give you directions to your campsite. You can use the "Map of Many Point" to view the entire camp and to help guide you to your campsite.

DEPARTING FOR CAMP



## DOCUMENTS FOR ARRIVAL TO ADMINISTRATION BUILDING

WHEN WALKING IN THE DOOR

When you arrive to camp, a staff member will confirm with you that you have the following together.

- □ All participant physicals
- □ All PWC release statements
- □ All ATV release statements
- □ All ASI E-course (For scouts participating in ATV Safety Course or OSAB)
- □ Blank Check
- □ Copy of unit's insurance certificate
- □ Complete meal count sheet

We will also inquire if your unit roster was submitted online. If yes, then great. If not, we will ask that you take five minutes to fill one out.

Radio Station tuned in

□ You will want to have your Adult Leaders have AM1610 tuned in on their car stereos. Many Point broadcasts a Sunday radio show that reminds Scouts about what to expect for the week.

## WHAT TO EXPECT ON SUNDAY

#### HEADING TO YOUR SUB-CAMP

Once you have arrived to camp, you will be given directions to your campsite. Upon arrival to your campsite, the following things will happen (in this order):

- Commissioner will welcome you to Many Point
- □ Campsite orientation with Commissioner
- Commissioner will collect all necessary forms and check to make sure everything is up to date in Scouting Events
- Begin discussing program schedule for the week
- □ Unit heads to beach for orientation and swim qualifications
- Buckskin units head to Dining Hall for Dining Hall orientation
- □ Campsite set up
- Dinner at 6:00 pm
- □ Camp Tours at 7:00 pm
- □ Adult Leader meeting at Sub Camp lodge at 7:00 PM
- □ Free Time after Tours are complete
- □ Opening Camp Fire at 9:30 PM

## JOIN OUR SMS TEXT SERVICE

Leaders will be given the opportunity to join our "REMIND" SMS service at check-in.

## WHAT TO EXPECT ON MONDAY/REST OF THE WEEK

GENERAL DAILY SCHEDULE

In general, Breakfast is at 7:50am, Lunch is at 11:50, and Dinner is at 6pm. Merit badges are from 8:30 – 11:30, and unit activities happen between 1pm and 5pm. Free time is from 7pm dinner until 9pm. Review your sub-camp schedule for specific information.

Your Commissioner will meet you in your campsite during the first merit badge session each day. During this meeting you will give feedback on how your week is going, if you'd like to make any changes to your schedule for the rest of the week, and to be given reminders about upcoming events each day.

On Monday morning, your Commissioner will bring finalized unit activity schedules and older Scout program schedules. You can make requests / changes as you would like, and Many Point will do our best to accommodate.

CHECK OUT AND AFTER CAMP



## CHAPTER SIX: DEPARTING FROM CAMP

THE FOLLOWING ARE STEPS THAT WILL HAPPEN AT CAMP AND THEN HOW TO WORK WITH US ONCE THE DUST SETTLES.

#### Drive safe!



## CAMPSITE CHECK OUT

## WHAT HAPPENS IN YOUR CAMPSITE:

Your Commissioner meets you at your campsite based on the time agreed upon. Your Commissioner will be reviewing your site to ensure Scouts have left it better than found.

Your Commissioner will give you our blue "Equipment Check List" that indicates that all borrowed equipment is accounted for. You need this before heading to the Camp Administration Building.



## CHECK OUT AT THE SUB-CAMP LODGE

Once you arrive to the lodge, camp will provide you with:

- 1. Health forms.
- 2. Patches earned.
- 3. Review of the final bill to ensure accuracy.
- 4. Confirm your reservation for next summer.
- 5. Turn in of your feedback form
- 6. Receive information about Winter camping opportunities

CHECK OUT AND AFTER CAMP



## NORTH WIND AND SNOW BASE





DO WE OFFER WINTER CAMPING?

You bet! Check out our Winter camping opportunities on <u>www.Camp.Northernstar.org</u> to connect with the Many Point staff during weekends in January and February.

Registration opens online October 1.

We provide all the gear your Scouts need to have an excellent winter camping experience. Not only do we have the gear, but we also provide fun experiences like fat tire biking, ice climbing, snow shelter building, escape rooms, and more.

Additionally, we offer specialty weekends to teach Scouts Search and Rescue MB, and Ice Fishing.

You don't want to miss out. Choose a January or February weekend now to guarantee your spot!



## SITE SWAP INTEREST?

#### WHY SITE SWAP?

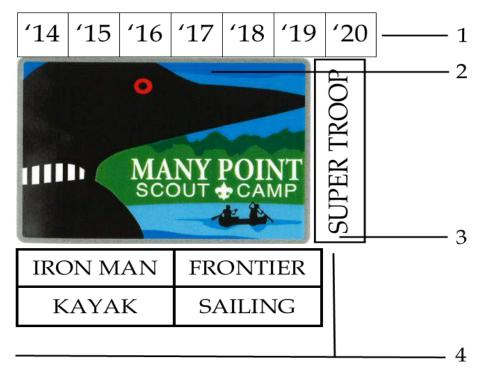
Northern Star Council strategically provides unique experiences at both Many Point and Tomahawk. Units can partner with a unit from the other camp to "save your campsite and week" and be able to experience a different camp.

Please indicate on your feedback form if you'd like contact information on the other units that are also interested in swapping campsites.

CHECK OUT AND AFTER CAMP



## SHARE PATCH RECOGNITION SYSTEM



- **1. Year Segments–** One year segment is worn for each year a youth or adult attends Many Point. One year segment is given to all campers each year.
- 2. Many Point Scout Camp- the center of the Many Point recognition system. The Loon logo remains the same, but a new background is introduced each year. Scouts and adults receive the 3" Loon patch each year at Many Point. Most Scouts use their first year patch as the center of the system.
- **3. Super Troop Segment** worn by youth and adults who were in attendance at Many Point when their Troop earned the Super Troop award.
- **4.** Activity Segments Available for a variety of camp activities. Check at your Camp Trading Post or the Administration Building for a list of those segments available.
- **5. Special Patches** 3" patch is available for participants in Climbing, Water Sports Outpost, and Family Camp programs at camp.

#### NOTES:

- □ Units decide the qualifiers for earning each segment
- □ 3" Loon patches and year segments will be presented to Troops at check out.
- Other segments and patches can be ordered utilizing the segment order form. This sheet needs to be submitted through your Trading Post by Thursday so we can assemble your order by check out.

## HOW TO CONTACT US AFTER YOUR WEEK AT CAMP

#### DURING THE SUMMER SEASON

Many Point answers our seasonal phone line from the day staff arrives (mid-June) until the last Scout goes home. (mid-August). We can be reached at 218-573-3257, or <u>office@manypoint.org</u>.

### DURING THE SCHOOL YEAR

You can email <u>office@manypoint.org</u> or call 612-261-2465 for any questions. Both of these are monitored from 8:30am – 5pm Monday through Friday and we do our best to return communications within 24 hours. If you don't happen to catch us, please leave a detailed message and we will get back to you.

### BILLING QUESTIONS

If upon review of your unit bill after camp, your unit treasurer has noticed something to discuss, please have them log into your reservation and pull an account summary report to ensure they're reviewing the most recent bill. If you have a change you'd like to request, please include Council, unit type, unit number, campsite, and sub-camp, and then any pertinent details on your concern in the email or voice message.

### MISSING BLUE CARDS?

Please include Council, unit type, unit number, campsite, sub-camp, week, year, Scout name(s), and merit badge(s) that you are checking on. We will respond via email with our counselor records for each badge / Scout and allow you to recreate blue cards based on the information provided.

Many Point maintains records of blue cards for three years at the council office. Records from four to eight years ago are kept at an offsite storage facility and may take us time to respond to these inquiries. After eight years, records are recycled.

## LOST AND FOUND?

During the summer, please contact Many Point. During the school year, please contact Liam. Please include Council, unit type, unit number, campsite, sub-camp, which week you attended, and as many details as possible about the item (size, color, brand, make, model, etc.). Our lost and found is sorted by week and then by item type (i.e. water bottle, clothing, electronic).

After November 1, all remaining lost and found is donated to a local charity for those in need. Field Uniforms (Class A's) are returned to units upon finding them at camp.